Emergency Preparedness: Bringing It Home for Yourself, Your Family, and Your Community

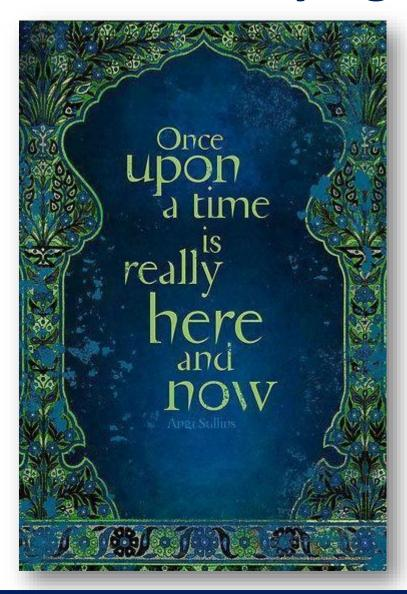
By William Favre Slater, III, M.S., MBA, PMP, CISSP, SSCP, CISA April 2, 2014

Famous Saying

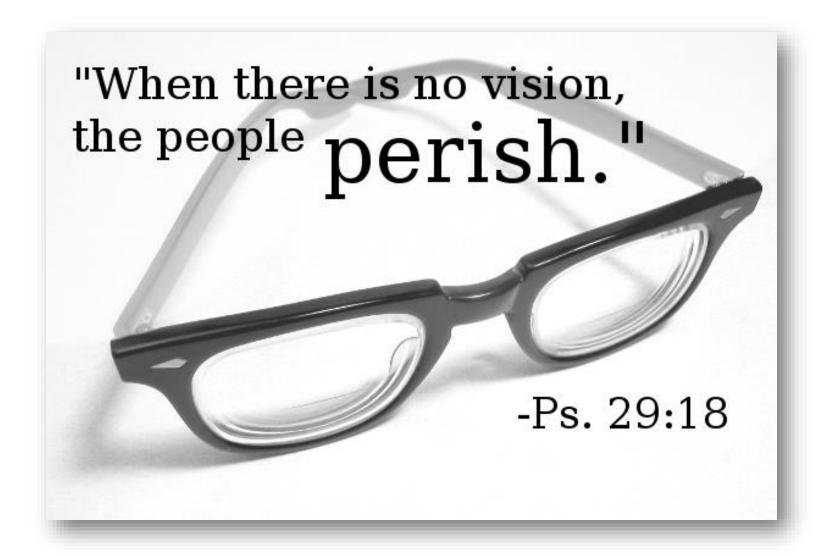


"Noah didn't wait until it was raining to start building the Ark."

Famous Saying



Famous Saying



Agenda

- The Basics
- Some Additional Checklists
- The Hard Truths
- Summary Notes From the First Annual Emergency Preparedness Conference at Chicago State University
- What You Need to Know
- What You Need to Do
- Some Free Resources
- Conclusion
- Questions

The Basics

You need the following to Survive:

- Clean Water
- Clean Air
- Clean Food
- Shelter, Sleeping Bags, and Heat
- Basic hygiene stuff (soap, toothpaste, toothbrush, toiletries)
- Your loved ones
- Clothes, especially clean underwear and socks
- Your important documents
- Cell phone and a communications plan
- A knife
- A flashlight
- Your medications
- A radio with batteries
- Maps, compass
- A Bible or other source of Spiritual Nourishment
- A good backpack
- A pat on the back, now and then
- Money, credit cards, etc.
- Knowledge and will

Nice to have

- Electricity
- Books
- Paper and pen
- GPS

Another Version of a Survival Checklist

The Survival Kit List

Required Kit

- I. First Aid items
- 1. Aspirin, tylenol, or Advil, 10.
- Neosporin or other good first aid cream.
- 3. 10 Bandaids, different sizes.
- 4. Sunblock cream
- 5. Water purification tablets.
- 6. Special medicine you require.

II. Fishing

- 1. 25 yards of fishing line.
- 2. Fishing hooks.
- 3. Fishing flies.

III. Fire Starting

- 1. Birch bark.
- 2. Hemlock twigs
- 3. Real 100% cotton.
- 4. Candle.
- 5. Magnesium Fire Starter.

IV. Food & Cooking

- A non-melting, well wrapped energy candy bar.
- 2. 1 soup & 1 hot chocolate packet.
- 3. A small pocket knife.
- 4. Heavy duty aluminum foil.
- V. Direction & Signaling
- 1. Compass.
- 2. Whistle.
- I.D. card with name, address, and phone number.
- 4. Small pencil + paper.

Updated December 2005

Deluxe Survival Kit add

- I. First Aid
- 1. Medicines you think are important.
- 2. A roll of adhesive tape. (Canoe trips)
- 3. Snake bike kit, for snake areas.
- 4. Salt tablets for hot areas.
- 5. Ammonia inhalants.
- 6. Ace bandage.
- 7. Anti-bacterial soap.
- 8. Tweezers and a needle.
- 9. Insect repellent.
- 10. Poison ivy medicine.
- 11. Gauze pads and cotton.

II. Fishing & Hunting.

- 1. Sinkers.
- 2. 10 feet of snare wire.
- Fishing & hunting supplies you consider important.

III. Fire Starting

- 1. Compact wire saw.
- 2. Waterproof matches.

IV. Food & Cooking

- 1. Vitamin tablets.
- 2. Dried fruit or bouillon cubes.
- 3. One mac & cheese dinner.
- 4. Tea or coffee packet.
- 5. Sharpening stone for knife.

V. Direction & Signaling

- 1. Small signaling mirror.
- 2. Writing pad & pencil.
- 3. Needle & thread.
- 4. 15 feet of nylon cord.

Everyone must have the items in the left column, but you might want to add some of the items from the right column. For example if you are going into an area with snakes, you might want to add the snake bite kit. Be sure to include any special medicine you require. If you have special medical needs be sure to wear this information on your person, so if someone finds you they will be aware of your special needs.

Source: http://daniellegdlopez.wordpress.com/2013/08/19/the-ot-metal-gear-survival-guide-get-ready-for-mgs4/

A Document Checklist

CHECKI	IST: DOCUMENTS
[_] bar	k account numbers
[_] birt	th, death, marriage certifi cates and
dive	orce decrees
[_] cha	rge card account numbers,
"los	t or stolen" notifi cation numbers
[_] dee	eds and contracts
[_] hou	use and life insurance policies
[_] inv	entory of valuable household items
[_] me	dical records including immunizations
[_] mo	ney (cash)
[_] pas	sports, where pertinent for each
fam	nily member
[_] soc	ial security numbers
[_] sto	cks and bonds
[] Var	cination records

The Hard Truths


- Disasters are becoming more and more common
- The Government (Federal, State, and/or Local) is not going to be able to save you
- You are going to have to be your own First Responder
- Having the knowledge and will to survive is as important as having the basic necessities
- Those that do not prepare are going to have it a LOT tougher than those that do
- Even if you don't have all the money resources you need, you can build you plan and then your basic emergency Bug-Out kit a little bit at a time
- If you collaborate with your community, and share lists and resources, you can help ensure the well-being of everyone during an emergency

The Hard Truths: Water

- Potable water is every human being's biggest challenge
 - Essential for survival
 - Without drinking water, you can die in 3 to 5 days
 - Potable water can be scarce, expensive and hard to find
 - Water is HEAVY and BULKY. It weighs 8 pounds to the gallon







Disasters They Didn't See Coming

- Hurricane Katrina
- The Fukushima-Daichi Nuclear Disaster that followed the 8.0 Earth Quake and Tidal Wave of March 2011
- That Meteor in Russia in 2012
- Wild Fires in the West in 2011, 2012, 2013
- Floods in 2010, 2011, 2012, 2013
- Rodney King Verdict Riots of 1992 in Southern California
- September 11, 2001

Disaster Map in Real-time



RSOE - Emergency and Disaster Information Service

Source: http://hisz.rsoe.hu/alertmap/index2.php?area=usa&lang=eng





SUMMARY NOTES FROM THE FIRST ANNUAL COMMUNITY EMERGENCY PREPAREDNESS CONFERENCE AT CHICAGO STATE UNIVERSITY

21st Century Community Emergency Preparedness Conference

Chicago State University hosted its first annual 21st Century Community Emergency Preparedness Conference September 25 and 26, 2013. It was free and open to the public

LT General Russell Honore' the Leader of the Katrina Disaster Relief Effort, was the Keynote Speaker.

It was hosted by Dr. Damon T. Arnold, Assistant Dean Chicago State University 9501 South King Drive Chicago, IL 60628

You are your own First Responder

 You must have a Disaster Recovery Plan and a Business Continuity Plan

 People need to test their Disaster Recovery Plans and continually keep them updated.

 People need to work with and count on their neighbors because they will probably see their family and neighbors before they see a first responder.

 Food, water, electricity, planning, levelheadedness, and good leadership and all critical during a crisis.

 People need to understand and document where critical resources are, including where the resources are that they don't have.

 The government will probably NOT be able to save you, so again, you will need to depend on yourself and your direct community.

 There have been 48 major disasters since January 2009 when President Obama took office. Five of these major disasters were FEMA Region 5, which is headquartered in Downtown Chicago.

The likelihood of Cyberattacks and Cyberwarfare remains quite high on the world stage, so FEMA is now having exercises that simulate the negative effects of massive "Cyber Events." What is especially disturbing is the huge number of automated industrial control systems known as SCADA Systems. It is disturbing because we depend on these SCADA systems to make a huge number of systems run, including Water Treatment Plants, Traffic Control Systems, Manufacturing Control Systems, Government Control Systems, Command and Control Systems, etc., and all of these systems are highly vulnerable. But they don't know how many there are and they cannot be modified because their operation depends on critical timing loops. Modifying these SCADA systems would impair their performance so shielding is the only option. But shielding is a big problem because they literally don't know where they all are. Result: American infrastructure remains highly susceptible to crippling cyberattacks that would have catastrophic consequences.

 The U.S. Government has valuable resources at http://www.ready.gov and at http://www.fema.gov.

What You Need to Know

- You need a Disaster Plan
 - http://www.ready.gov
- You need a Communications Plan
 - http://blogs.cdc.gov/publichealthmatters/2013/07/d
 o-1-thing-family-communication-plan/
- You need to educate yourself, your family, friends, and community

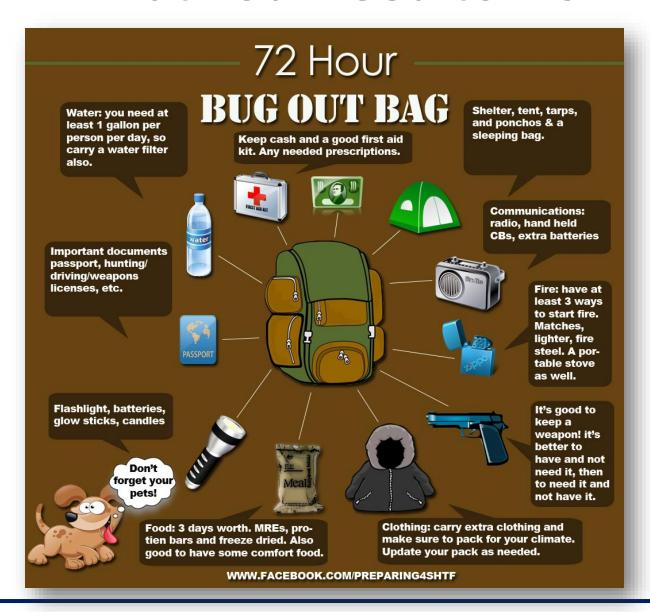
- Have the will and brains to survive a Disaster
- Prepare yourself and family and community to be ready to Survive a Disaster
- Be prepared to live off the Grid for at least a week to 10 days
- Have individual Bug-Out Bags
- Coordinate resource lists with your friends
- Test your plan and make a list of Lessons Learned
- Act as a Team: Encourage each other and ensure that you, your family and community will be successful
- Note: You can have fun testing and ensuring that your disaster plan will work when you need it

Individual Bug Out Bag

- Clothing
- Bug Out Bag
- Individual Needs

Equipment shared by the Group

 Stove, Fuel, First Aid Kit, Cooking Vessels, Water Purification Filter, Maps, GPS, Axe etc







Test Your Disaster Plan and Use The Lessons Learned to Improve It

Some Free Valuable Resources

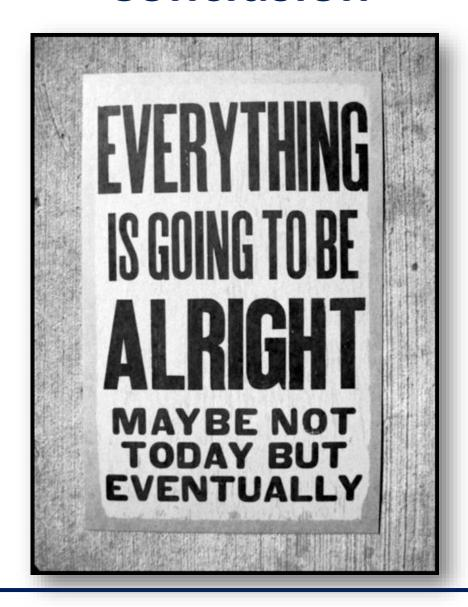
For You, your Family, and your Community

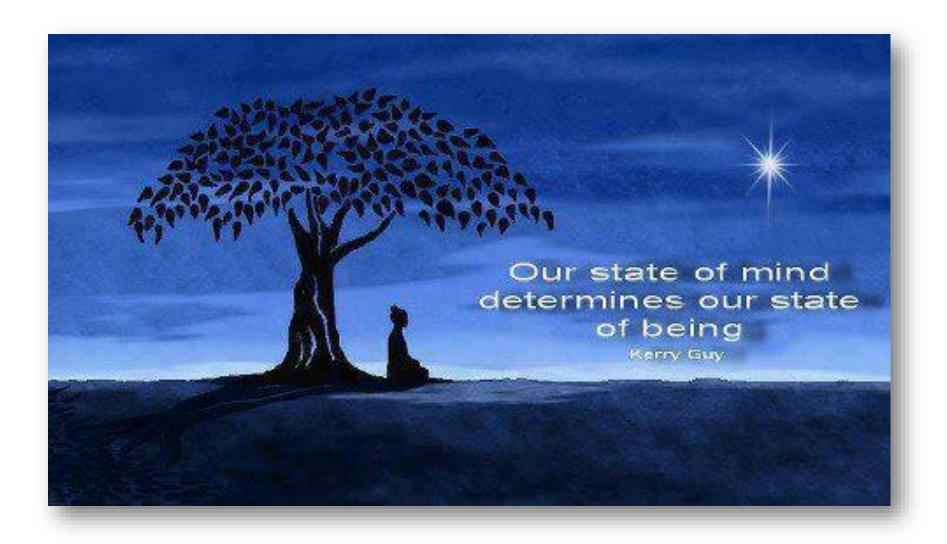
- http://www.ready.gov
- http://www.fema.gov
- http://blogs.cdc.gov/publichealthmatters/category/preparedness/
- http://blogs.cdc.gov/publichealthmatters/2011/05/preparedness-101-zombieapocalypse/
- 14 Free Essential Survival Resources
 - http://www.thesurvivalistblog.net/top-14-survival-downloads/
- RSOE Emergency and Disaster Information Service
 - http://hisz.rsoe.hu/alertmap/index2.php?area=usa&lang=eng


For your Businesses

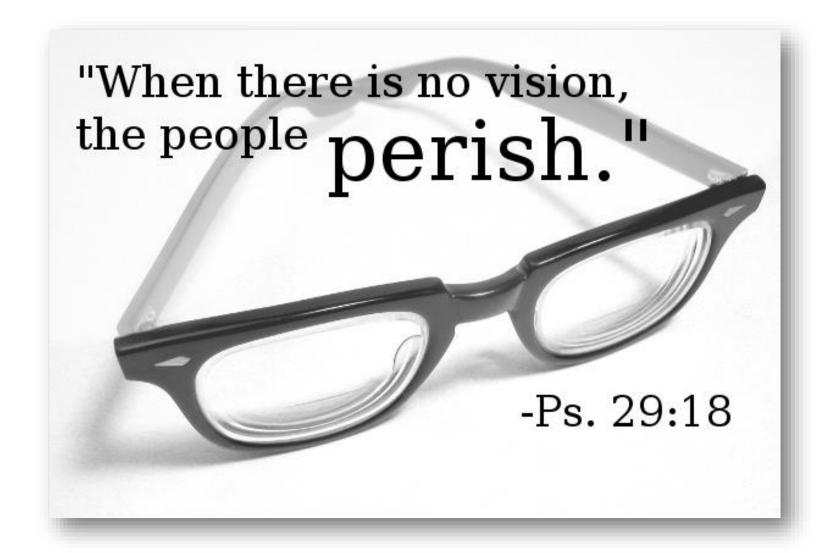
- NIST SP 800 Documents Related to IT Incidents and Emergencies
 - http://sdrv.ms/UYP0gV
- The Small Business Information Security Workbook by Dr. Susan Lincke
 - http://itm.iit.edu/netsecure11/SusanLincke SmallBizSecWorkbook.pdf
 - www.cs.uwp.edu/Classes/Cs490/project/**SecurityWorkBook**.doc

- It is important to remember that you are <u>your own first</u> <u>responder</u>
- Make a <u>Disaster Plan</u> and ensure that your **family** and community are included
- You ALL matter and no one should be left behind
- Test your <u>Disaster Plan</u> and improve it from the Lessons Learned
- There are MANY resources that are available to help you
- If you take survival seriously and plan it out, you can do this!
- Don't forget to remember Potable Water!
- Organize! Plan! Prepare! Practice! Improve! And Be Vigilant!









Questions

